


We Provide:

- Web Design
- Mobile Design
- Motion Design
- Graphic Design
- Branding
- 3d Design
- Web Development

Gapsy Studio





Our Team











Our Location

Ukraine

WE ARE STRONG AT

Industry Expertise

Experienced Gapsy professionals provide a considerable range of industries to create complete design solutions:



Fintech & Crypto



Education



SaaS Platforms



Retail




Healthy Lifestyle



Real Estate







PENGESS.



Design Process



Discovery Phase

The discovery phase is the first step in designing any product. In this phase, we gather information about the problem that we are trying to solve and identify the requirements for the solution. We also assess the feasibility of the project and identify any risks that may impact its success. This information helps us create a plan for the project's next phase.

This step is essential to the success of the project, as it allows us to assess the complexity of the problem and identify any potential risks. It is also important to get input from stakeholders at this stage, as they may have valuable insights that can help to shape the project.

Once we have gathered all of the information we need, we can proceed to the next stage of product designing.





ONE OF THE MOST IMPORTANT THINGS

UX Research

User experience (UX) research is a process for discovering how people feel about using a product, system, or service. It helps to identify areas where users may have difficulty or become frustrated and provides insight into how well users think the product meets their needs.

There are many ways to conduct UX research, but most projects will involve some combination of interviews, surveys, focus groups, usability testing, and data analysis. The specific methods used will depend on the goals of the research project and the resources available.

- Collection Of Business Requirements
- Market Analysis
- Google Analytics Analysis
- User Personas
- Jobs To Be Done
- Generation Of Solutions





UX Design

Thanks to the well-thought-out structure and the usual arrangement of the main elements, it is possible to facilitate the user's interaction with the site and not distract him from the targeted actions.

At the UX stage, we develop the information structure of the architecture of the future project, which helps anticipate and meet prospective users' needs. After creating the architecture, we detail the wireframes and work on an interactive prototype. Next, we run testing, which helps to improve the results and more clearly understand what users want.

- Sitemap
- User Flow
- High-Fi Wireframes
- Interactive Prototype






Moodboards


Before moving on to UI design, we create a mood board. The Moodboard gives us a general idea of the style that the client wants to achieve through rebranding. In addition, the mood board includes matching color palettes and font options. We offer fonts, and a color palettes to choose the most optimal for a future project. We always rely on the mood board when creating UI designs—this helps us adhere to the client's style.

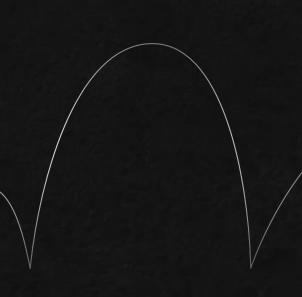
Output:

Style Sugestions









Create Visual Design

After the design of a product or service is complete, it is time to move on to the prototyping and user testing stage. This is where prototypes are created and put through their paces to see how well they work in the real world. User testing helps to identify any issues with the design so that they can be addressed before the product or service is released.

Prototypes can be created using a variety of methods, depending on the type of product or service being designed. For example, a physical model can be created for products such as furniture or toys. For services, a prototype might take the form of a website or app.

- Brand Identity & Logotype
- User Interface Design
- 2D/3D Illustrations
- Motion Design





Prototyping & User Testing

Next, the stage of the design concept begins - User Interface design. Its essence is to take a few bare prototype screens and try on the corporate identity on them. If the client likes what they see, the design team works with the rest of the prototype in the same direction, applying color palette, font, icons and illustrations.

- Clickable Design
- Report With Offers And SuggestionsBased On Real Users Tesing








Web Development

Web development is the process of creating a website or web application. It involves crafting attractive and useful interfaces, coding functional back-ends, and ensuring that the finished product is easy to use and scalable. Gapsy specializes in creating beautiful and functional websites. Our expert designers and developers will work with you to craft a custom solution that meets your specific needs and goals.

- Front End
- Back End











WEBSITE

OXFX

Touch2pay is an application that makes a payment terminal out of your phone, that is, you do not need to use other equipment to make a payment.

Feature

- Different payment options
- Comparison of income
- Weekly and monthly statistics
- The ability to send a receipt
- Transaction history
- Upload the story as a document

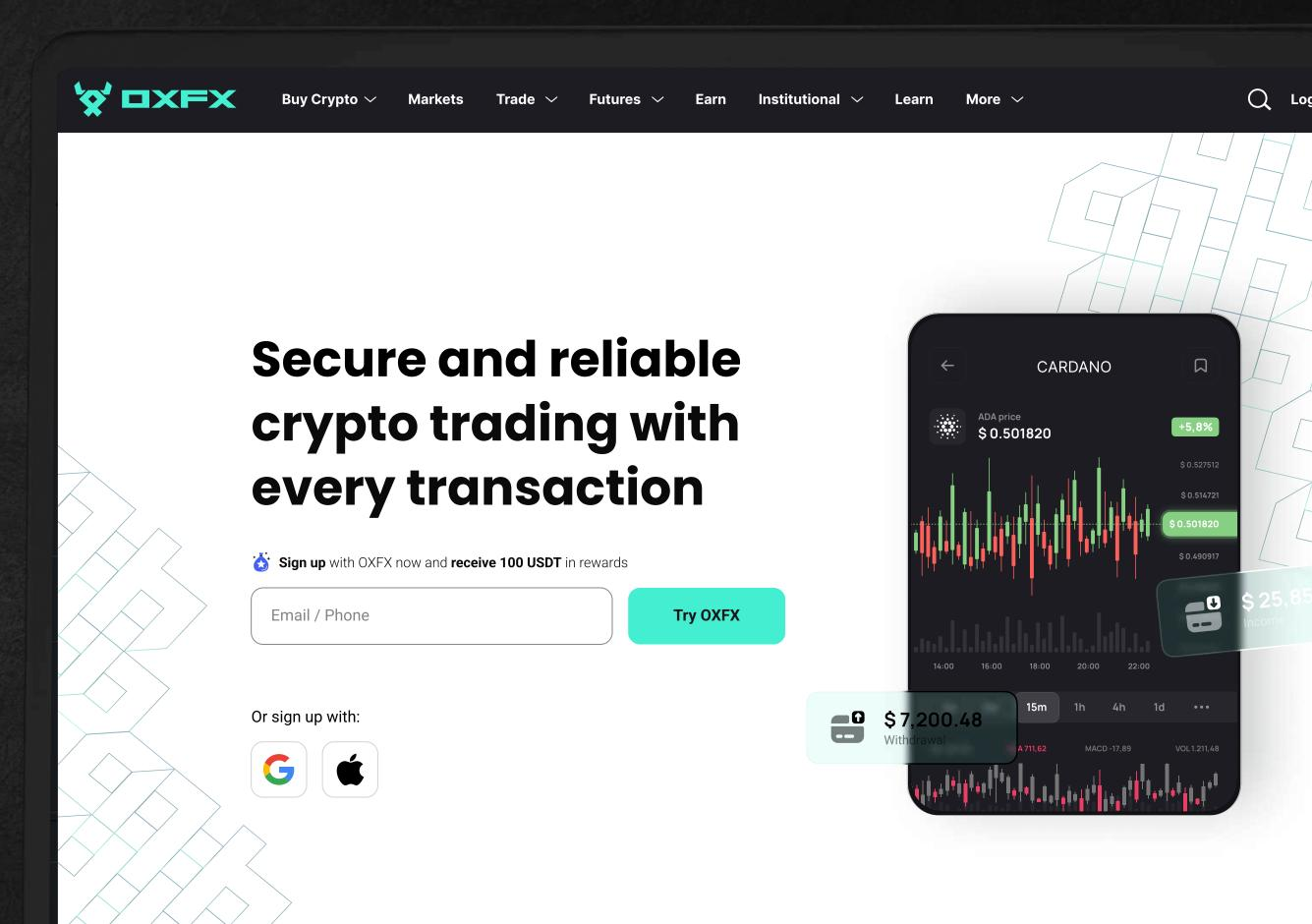
Tools







Go to website



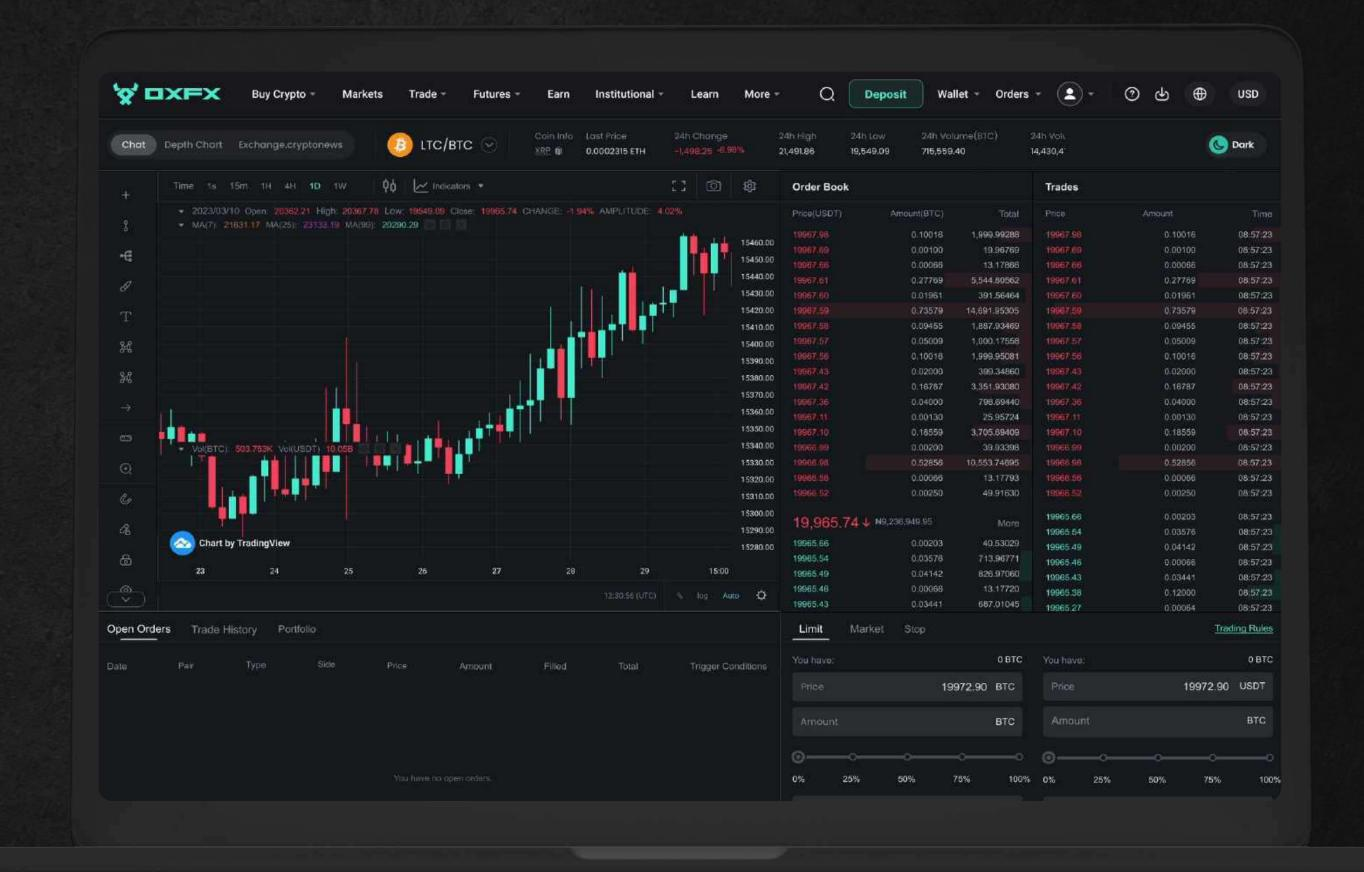


Challenges

Touch2pay is an application that makes a payment terminal out of your phone, that is, you do not need to use other equipment to make a payment.

Solutions

Touch2pay is an application that makes a payment terminal out of your phone, that is, you do not need to use other equipment to make a payment.







Time on site

10 MIN

Conversion rate

10% INCREASE

Organic traffic growth

25% growth

Page load time

2 Sec

WEBSITE

Klever Al

Touch2pay is an application that makes a payment terminal out of your phone, that is, you do not need to use other equipment to make a payment.

Feature

- Different payment options
- Comparison of income
- Weekly and monthly statistics
- The ability to send a receipt
- Transaction history
- Upload the story as a document

Tools



Website

Go to website



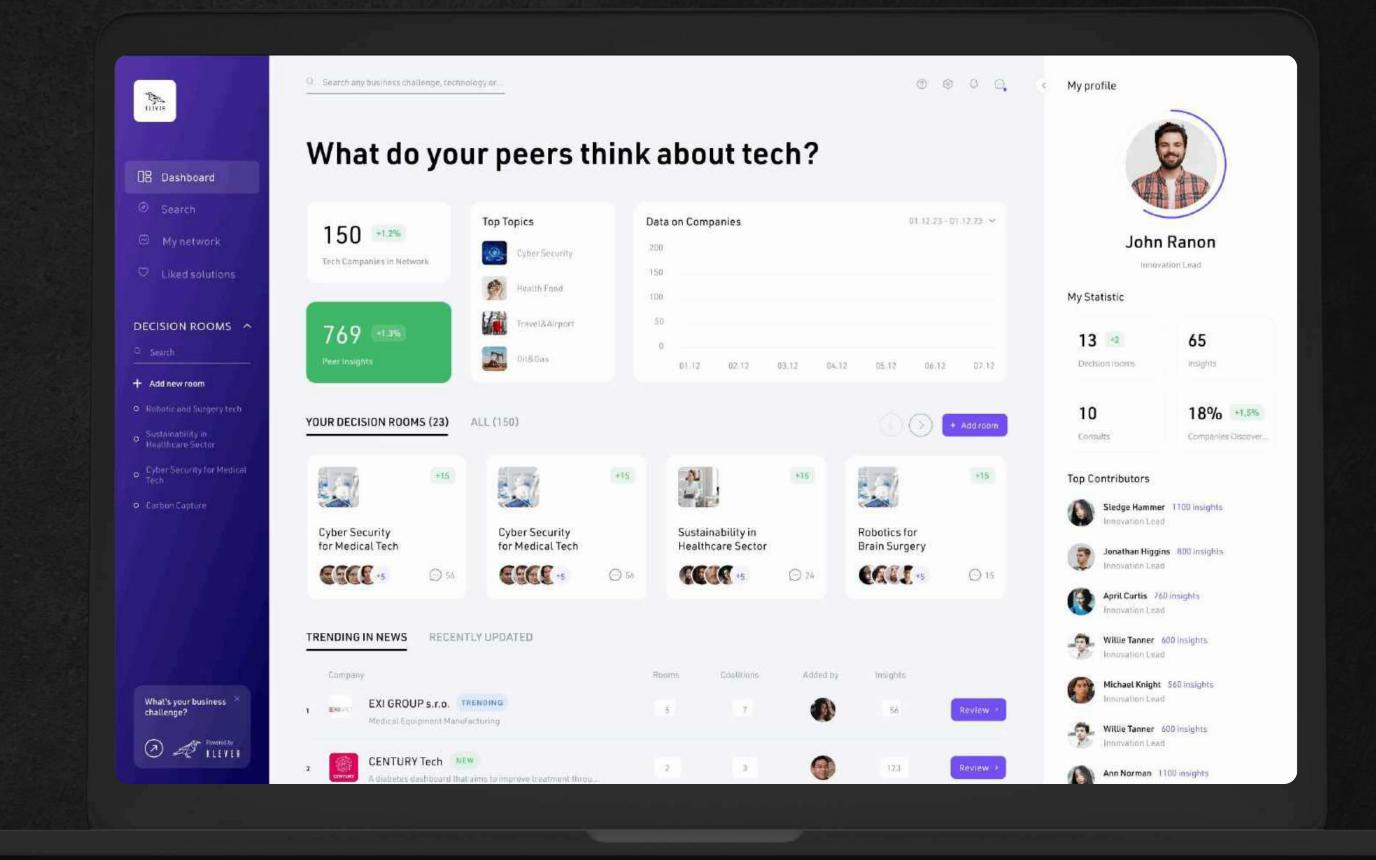


Challenges

Touch2pay is an application that makes a payment terminal out of your phone, that is, you do not need to use other equipment to make a payment.

Solutions


Touch2pay is an application that makes a payment terminal out of your phone, that is, you do not need to use other equipment to make a payment.





Impressed users

90 / 100



Conversion rate

10% INCREASE

Organic traffic growth

25% growth

Page load time

2 sec

MOBILE APPLICATION

Artsme

Touch2pay is an application that makes a payment terminal out of your phone, that is, you do not need to use other equipment to make a payment.


Feature

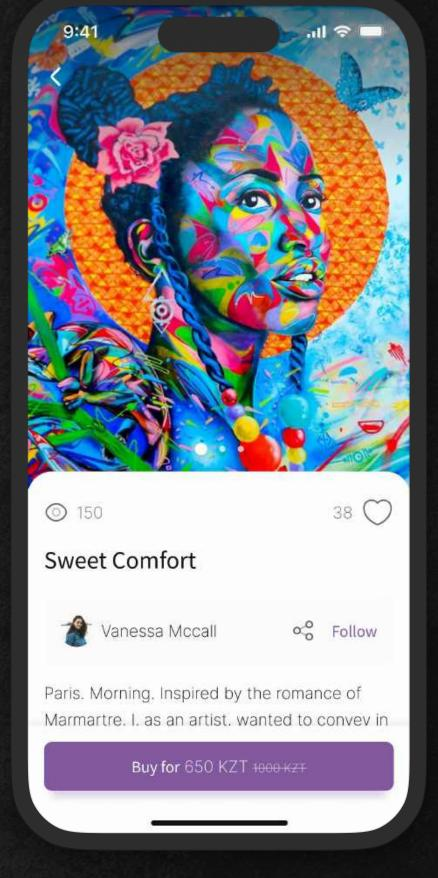
- Different payment options
- Comparison of income
- Weekly and monthly statistics
- The ability to send a receipt
- Transaction history
- Upload the story as a document

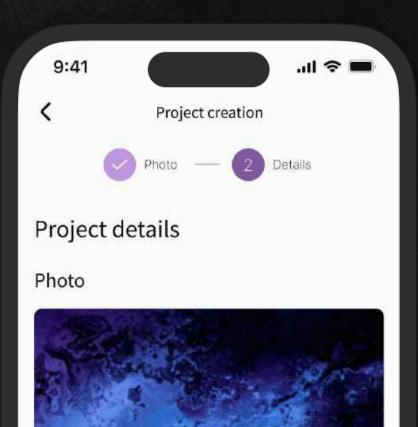
Tools

Website

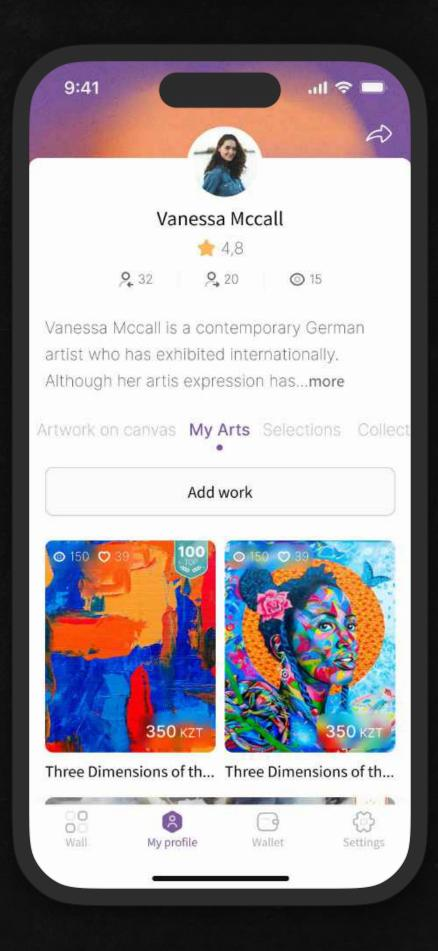
Go to website












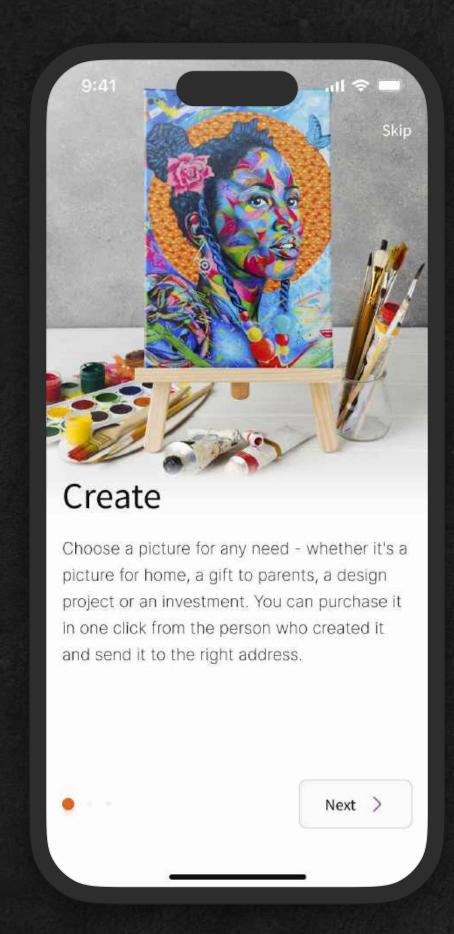


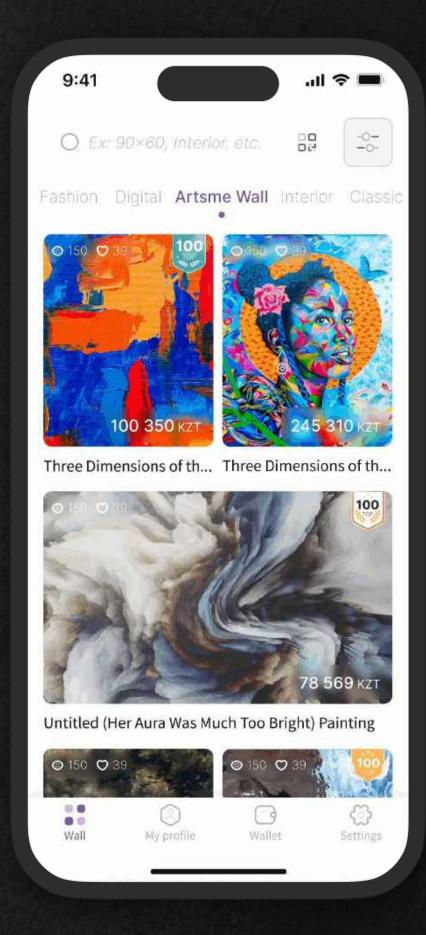
Challenges

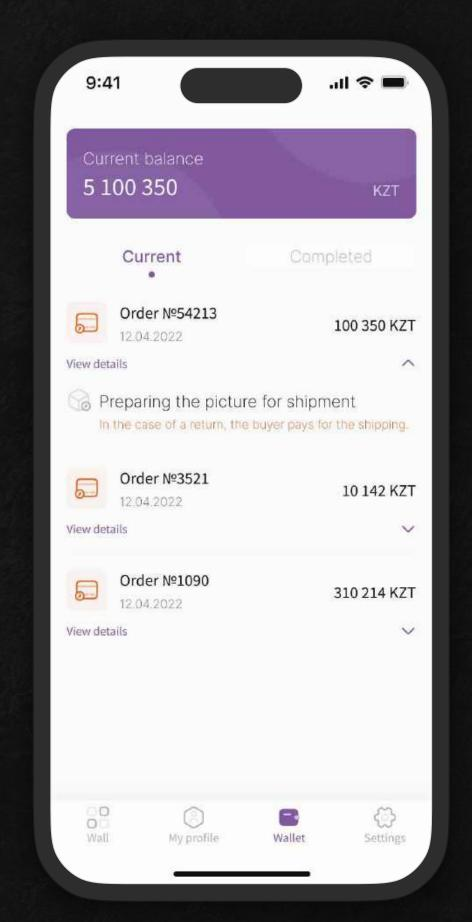
Touch2pay is an application that makes a payment terminal out of your phone, that is, you do not need to use other equipment to make a payment.

Solutions

Touch2pay is an application that makes a payment terminal out of your phone, that is, you do not need to use other equipment to make a payment.









1

Impressed users

90 / 100

Time on app

10 MIN

Conversion rate

10% INCREASE

Organic traffic growth

25% growth

Page load time

2 Sec

WEBSITE

Busify

Touch2pay is an application that makes a payment terminal out of your phone, that is, you do not need to use other equipment to make a payment.

Feature

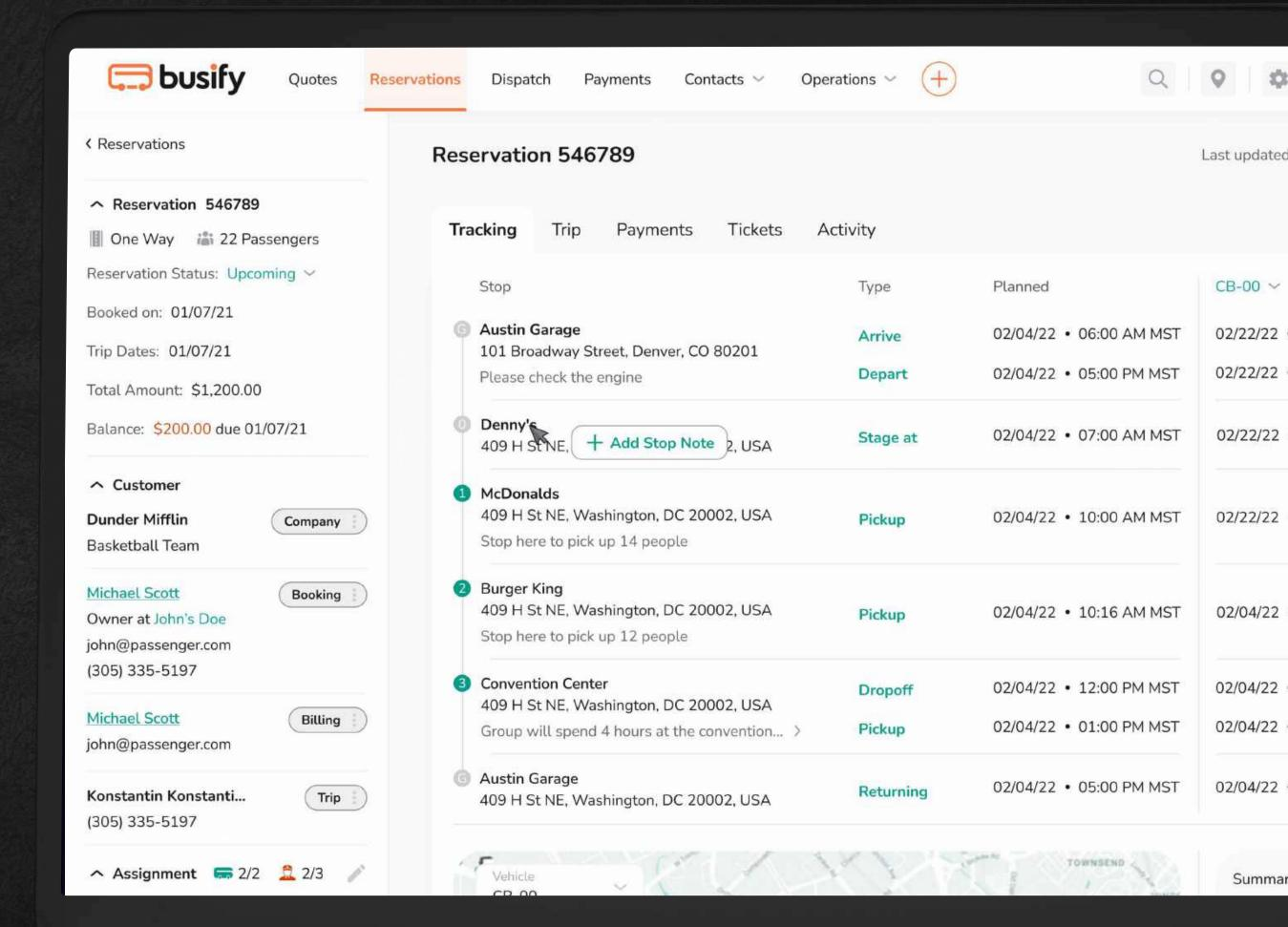
- Different payment options
- Comparison of income
- Weekly and monthly statistics
- The ability to send a receipt
- Transaction history
- Upload the story as a document

Tools



Website

Go to website



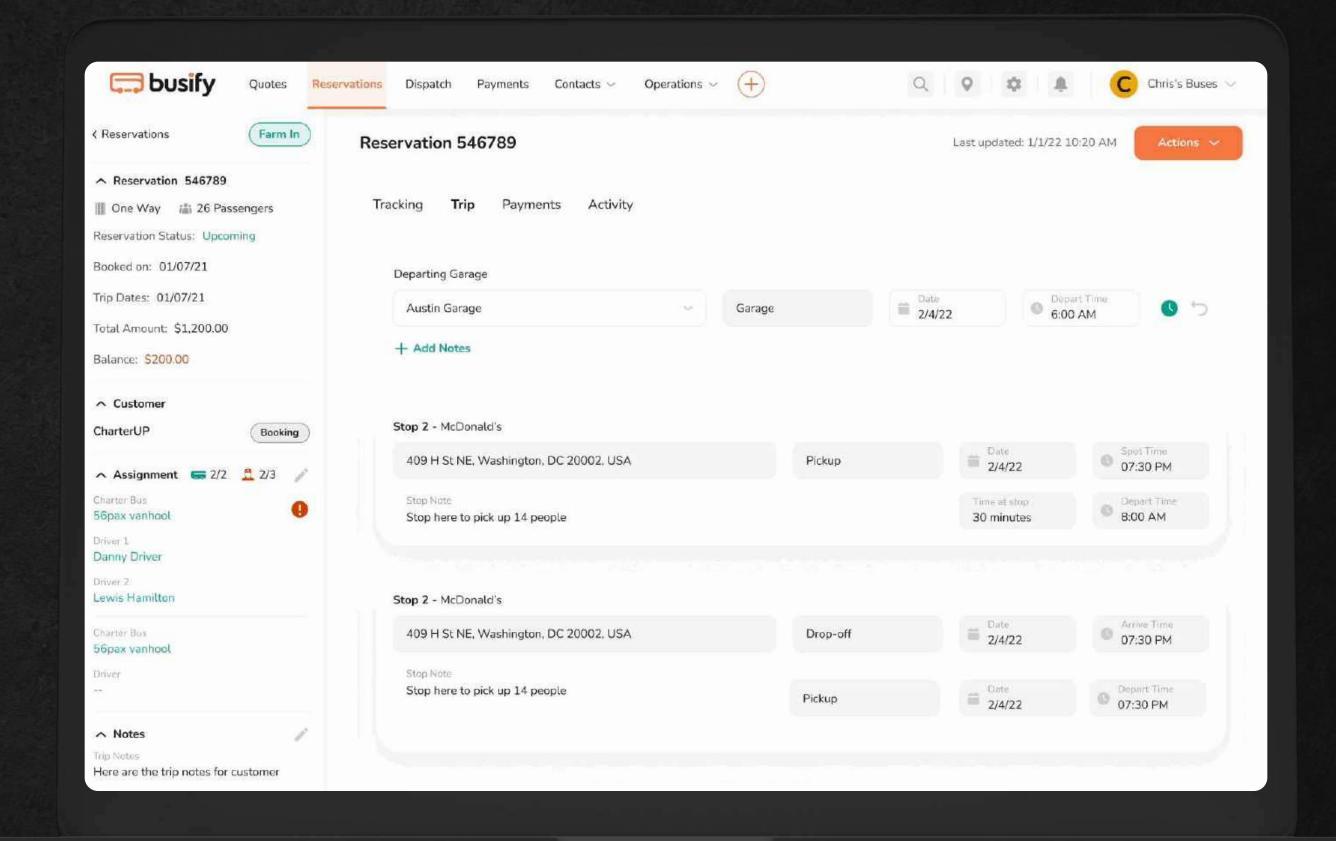


Challenges

Touch2pay is an application that makes a payment terminal out of your phone, that is, you do not need to use other equipment to make a payment.

Solutions

Touch2pay is an application that makes a payment terminal out of your phone, that is, you do not need to use other equipment to make a payment.









Time on site

10 MIN

Conversion rate

10% INCREASE

Organic traffic growth

25% growth

Page load time

2 Sec

WHAT CLIENTS TALK ABOUT US

Testimonials





Viktor Babkin

Co-founder, Artsme LLC

Gapsy Studio delivered the project on time, fulfilling the client's requirements. The vendor ensured prompt responsiveness and effective communication through virtual meetings. Ultimately, the client was pleased with the partnership.

#01 Artsme

Read more on 'Clutch' 7



Heman Gomez

Founder & CEO at Mylargo

Gapsy Studio successfully delivered a high-quality and visually appealing design that the client loved. The product received positive feedback from third-party clients and investors. During the process, The team was responsive, timely, and attentive.

#02 Mylargo

Read more on 'Clutch' 7



Blake Bell

Founder at Mind Cleanse

Gapsy Studio's designs accurately reflected the client's vision. Leading a collaborative process, they communicated effectively with the client, ensuring a streamlined workflow. Their creativity and quick turnaround time allowed them to deliver multiple design.

#03 Mind Cleanse

Read more on 'Clutch' 7



Gapsy Studio delivered the project on time, fulfilling the client's requirements. The vendor ensured prompt responsiveness and effective communication through virtual meetings. Ultimately, the client was pleased with the partnership.

#04 Pickle

Read more on 'Clutch' 🗷



Joshua Chakra

Founder. Yellowstone Local

Thanks to Gapsy Studio, the client received positive acclaim from end friends, family, and end customers. The vendor was highly responsive and delivered the project in a timely manner. Ultimately, the client was satisfied with the partnership.

#05 Yellowstone Local

Read more on 'Clutch' 🗷



Matthew Grain

Founder, Infinite Byte Forge

Gapsy Studio delivered the project on time, fulfilling the client's requirements. The vendor ensured prompt responsiveness and effective communication through virtual meetings. Ultimately, the client was pleased with the partnership.

#06 Infinite Byte Forge


Read more on 'Clutch' 7

RECOGNISED AND LOVED

7+ Gapsy vorld avards









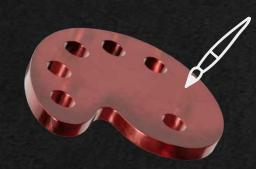


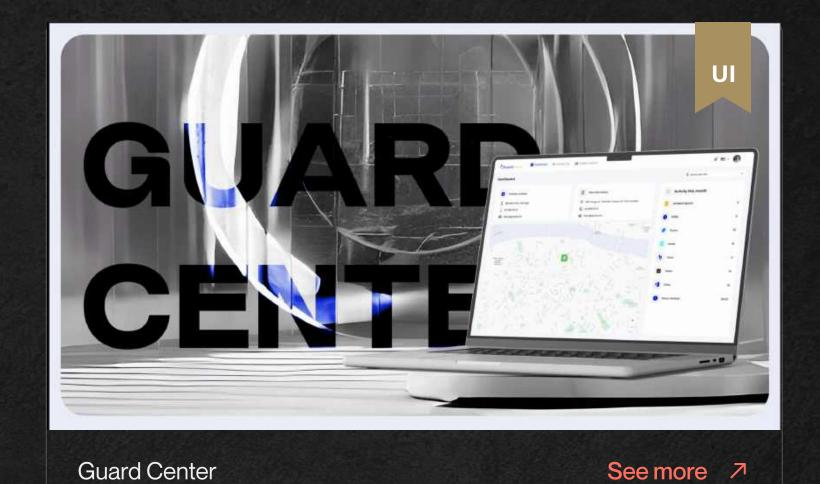




RECOGNISED AND LOVED

6 Behance avvards



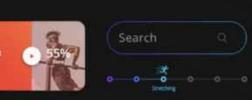


fitness which are aimed to improve their health.

Everybody can choose that type which he need such as intensive run program, fat-burning program, flexibility exercise, dynamic strength-training, static strength-training, aerobic exercise etc.

Every fitness program is described very detail in app. You can watch the sequence of your activities and their time frame.

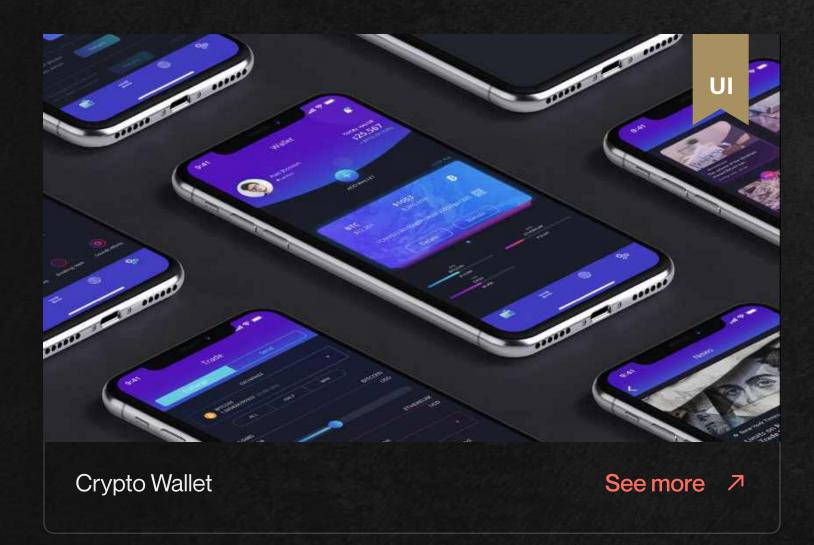
Fitin provide users with different types of

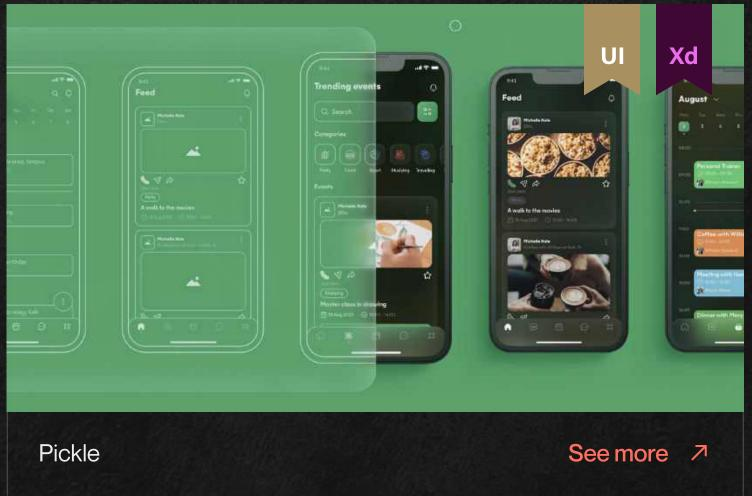


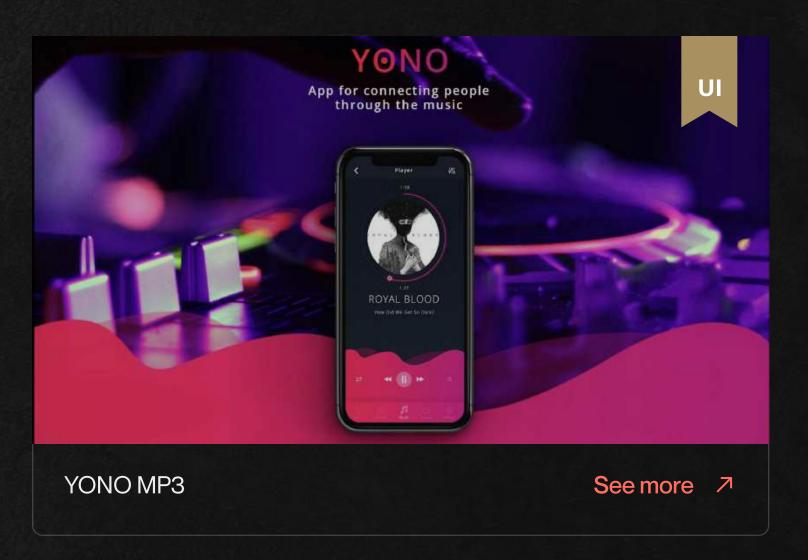


Fitin. Sport App

See more 7







Say Hi

Office

- Ukraine, Dnipro
- Komsomolskaya 55

Stay Connected

- info@gapsystudio.com
- Gapsy Studio

Phone Number

+19098172580

Socials















